

TALLAPOOSA COUNTY

SCHOOL SYSTEM SNAPSHOT: 2020 EDITION* 679 E. Columbus Street | Dadeville, AL 36853 | (256) 825-0746, Ext. 15

Superintendent

Joseph C. Windle

Board Members

Martin Johnson, Michael Carter, Betty Carol Graham, Carla Talton, Matilda Woodyard-Hamilton J.D.

By the Numbers

	Schools ¹	6
Ų,	Students/ADM ²	2,808
×	Free & Reduced Lunch	. 61%
	Community Eligibility Program	40%
	Number of Route Buses ³ State-Funded Buses ⁴	
	Students Bused	
*	Full-Time Employees Teachers	
	Principals/ Assistant Principals	10
	Counselors	8
	Librarians	4
	Other Certified Employees	12
	Support Personnel	144

¹ Schools with enrollment, including Alternative and Career Technical Education



\$1,889,144

Cost of One Month's Operation 5



2.52

Number of Months Reserve Balance

Compare Your School System Total Per-Pupil Expenditures (PPE)

TALLAPOOSA COUNTY

ALABAMA AVERAGE

\$9,749

\$9,901

ALABAMA LOWEST SYSTEM

\$5,913

ALABAMA HIGHEST SYSTEM

\$13,445

Tallapoosa County

UNITED STATES AVERAGE 6

Per Pupil Expenditures

Federal PPE Rank 56
State PPE Rank 49
Local PPE Rank 78



\$12,602

Per Pupil Expenditures among 137 systems

OVERALL SYSTEM RANK 69

 $^{^{\}rm 2}$ Average Daily Membership

 $^{^{\}rm 3}$ Data collected in FY16 and used for FY18 funding

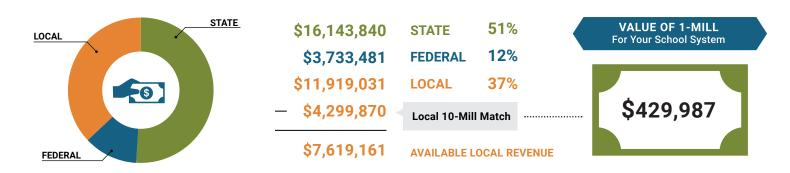
 $^{^{\}rm 4}$ Percent of school system bus fleet renewal eligible for state funding

⁵ Calculation excludes Transportation Fleet Renewal and Public School Fund Capital Outlay

 $^{^{\}rm 6}$ 2017-2018 NEA Rankings of the States

School System Revenue

How was your school system funded?¹

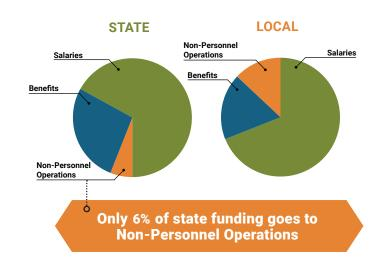


School System Spending

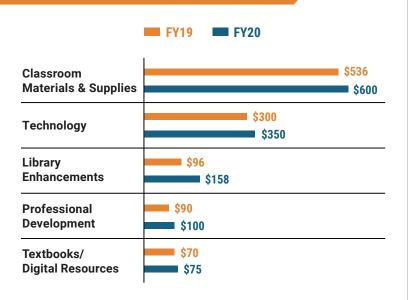
How did your school system spend state & local dollars?¹

	STATE SPENDING ^{2,3}	LOCAL SPENDING ²
Salaries	\$12,570,206	\$1,054,057
Benefits	\$5,126,988	\$273,552
Non-Personnel Operations	\$1,047,937	\$192,132
TOTAL	\$18,745,131	\$1,519,741

Revenues and expenditures may contain nominal variances



Instructional Support



Educational Advancement & Technology Fund



⁴These one-time supplemental funds may be used for repairs and deferred maintenance, classroom instructional supplies, insurance for facilities, transportation, technology and school safety measures.

System Debt

TOTAL DEBT 5 DEBT PER STUDENT \$15,241,431 \$5,427

⁵The debt totals in system audit reports may differ due to audit adjustments



Sally Smith, J.D. *Executive Director*

Lissa Tucker, J.D.Director of Government Relations

43 South Jackson Street Montgomery, Alabama 36104

² Does not include debt service or capital outlay

³ Includes 10-mill match